



V1.2

# 3 AXIS ATTITUDE GYRO RION TL735G

**Technical Manual** 





# **RION QUALIFICATION CERTIFICATION**

- Quality management system certification: GB/T19001-2016 idt ISO19001:2015 standard (certificate No.: 128101)
- o High-tech Enterprise (Certificate No.: GR201844204379)
- o Revision date: 2021-6-15

Note: Product functions, parameters, appearance, etc. will be adjusted as technology upgrades. Please contact our sales to confirm when purchasing.



## **▶** INTRODUCTION

TL735G is a high-precision three-axis attitude meter developed by RION Technology based on the company's latest MEMS inertial measurement platform. It outputs the horizontal azimuth angle and angular rate of the object in real time by performing dynamic attitude algorithm on the angular rate of the gyroscope. The product integrates RION's patented inertial navigation algorithm. Through the multi-model data fusion of the attitude angle, the short-term drift of the gyroscope can be solved to the greatest extent.

The azimuth angle of this product has a power-down storage function, and is suitable for high-voltage rotary switch angle indications in 5G antenna monitoring, outdoor billboards, and other industries.

## **► MAIN FEATURE**

- ★ Super electromagnetic compatibility
- ★ Horizontal azimuth and attitude angle output
- ★ Forward axis acceleration
- ★ Compact and lightweight design
- ★ Real-time angular rate output
- ★ Long life, strong stability
- ★ All solid state
- ★ RS485 output optional
- ★ DC9~36V power supply

## ► APPLICATION

- ★ 5G antenna monitoring
- ★ Outdoor billboard
- ★ 3D virtual reality

- ★ Stable platform
- ★ Car security system
- ★ Drone
- ★ Vehicle-mounted satellite antenna equipment
- ★ Industrial control
- ★ Robot



# **▶ SPECIFICATION**

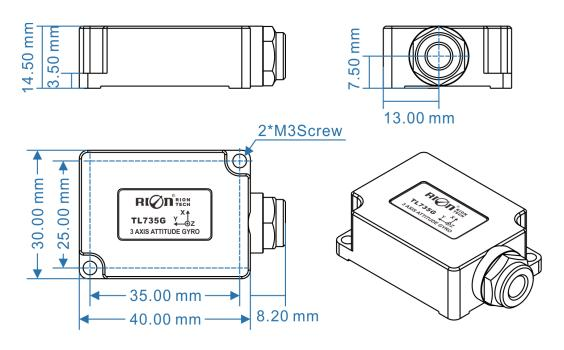
TL735G Parameters

	Parameters			
Azimuth measurement axis	Z-axis azimuth angle ±180°			
Acquisition bandwidth	>100Hz			
Azimuth resolution	0.01°			
Azimuth accuracy	<0.5°			
Non-linear	0.1% of FS			
Pitch accuracy	0.1° RMS			
Roll accuracy	Dynamic 0.5°, static 0.1° RMS			
Tilt resolution	0.01°			
Tilt range	Roll ± 180°, pitch ± 90°			
Gyro angular rate	±125 °/s (other angular rates can be customized)			
Acceleration range	±2g			
Acceleration resolution	0.1°			
Acceleration accuracy	0.5mg			
Default data output type	Euler angle			
Default azimuth measurement range (Data output type is Euler angle)	±180°			
Start Time	5s (stationary) vibration <10mg			
Input voltage	9~36V, default +24VDC, 12mA			
Current	40mA			
Operating temperature	-40°C ~ +85°C			
Storage temperature	-40 °C~ +125°C			
Vibration	5g~10g			
Impact	200g pk, 2ms, ½sine			
life span	10 years			
Start Time	5-6 seconds, stand still (acceleration <0.01g)			
Maximum sampling rate	100 times/sec			
Serial communication rate	Default 9600 baud rate			
Output signal	RS485			
MTBF	≥50000 hours/time			
Insulation resistance	≥100 megohm			
Impact resistance	100g@11ms, 3 Axial Direction (Half Sinusoid)			
Anti-vibration	10grms、10~1000Hz			
Waterproof level	IP67			
Cable	Standard 1-meter cable			
Weight	35g (not including cable)			
A -1, t				

# Advantages:

- 1. Realize zero drift of azimuth angle in static state through gyro temperature drift suppression technology;
- 2. The azimuth angle and roll angle have the function of power-off storage;

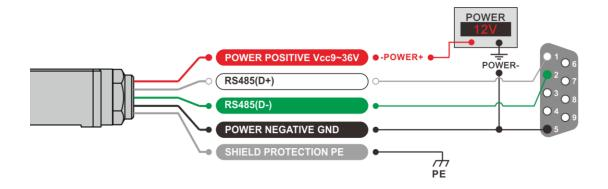
## **▶ PRODUCT SIZE**



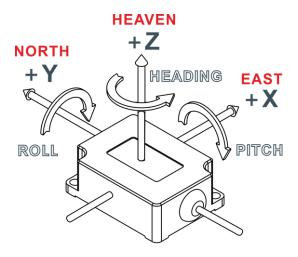
SIZE: 40\*30\*14mm

# **▶ PRODUCT ELECTRICAL CONNECTION**

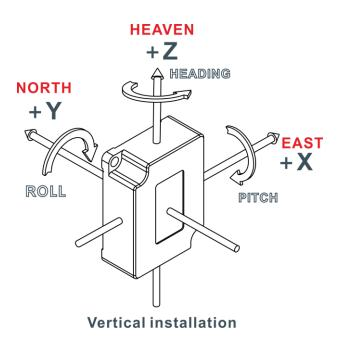
Color	BLACK	WHITE	GREEN	RED	Shielded wire
Function	GND	RS485(D+)	RS485(D-)	Vcc 9 ~ 36V Positive pole	Grounding (PE)



# **▶ INSTALLATION AND MEASURE DIRECTION**

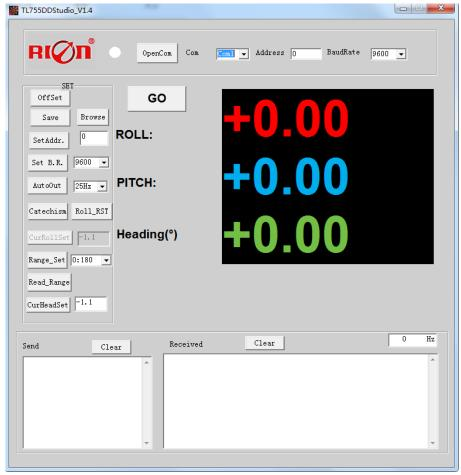


**Horizontal installation** 



Note: The installation measurement direction is switched by instructions.

#### ▶ UPPER COMPUTER SOFTWARE OPERATION INTERFACE



## Parameter area

Open/Close: Open and close the COM port;

Com: Select the COM port corresponding to the device;

Address: Fill in the current address code of the sensor, the factory default is 00, 255 (0xFF) is the

universal address (broadcast address);

Baud Rate: Select the current baud rate of the sensor, the factory default is 9600;

Set

Off Set: Clear the gyro

Save: Save the data and the angle data can be saved synchronously, the file is saved in the C:----COMDATA file by default;

Browse: select the save path

Set Address: Set the sensor address code, enter the address code in the input box on the right, and click the Set Addr. button;

Set Baud Rate: Set the baud rate of the sensor, select the corresponding baud rate in the right selection box, and then click the Set B.R button;

Auto Output: Switch the sensor to automatic output mode, which can be filled with different output frequencies in Hz;

Catechism: Switch the sensor to question and answer mode. If you choose question and answer mode, you must enter the send command in the input box at the bottom left of "Send Command" (please refer to this specification for the command), and fill in the sending frequency in Send Data. Hz;

Roll\_RST: Roll angle reset button. When first installed, the roll angle can be set to the initial angle value within -180-180 degrees.

Range\_Set: Set the range of the heading angle and roll angle, +/-180\*N (N= 1, 2, 4, ...). The drop-down list box on the right is the selectable range.

Read\_Range: Read the current range of the sensor.

CurHeadSet: used to set the heading angle. Write the angle value in the text box on the right. The angle value must be smaller than the measurement range. It will be valid after you stop querying the data (GO—>STOP).

GO/STOP: When set to query mode, start, or stop query.



Add: 4th Floor Block 1, COFCO(FUAN) Robotics Industrial Park, Da Yang

Road No. 90, Fuyong Distict, Shenzhen City, China Tel: (86) 755-29657137 (86) 755-29761269

Fax: (86) 755-29123494 E-mail: sales@rion-tech.net Web: www.rionsystem.com